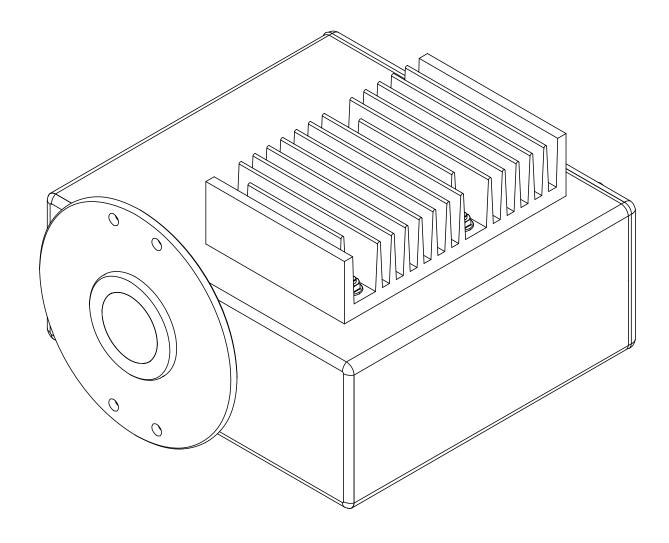


# X-Four V3

# Technical data sheet

NIR-Online®

All NIR-Online sensors are based on diode-array technology. The compact, robust instrument is equipped with a flange and sapphire window. It can be directly mounted to a process vessel or tube. Additional accessories for solid and liquid products are available.



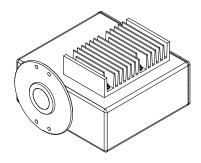


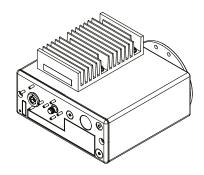
# Sensor portfolio

Different detectors can be combined in one instrument to meet a wide variety of requirements.

Available instrument configuration		VIS Imag- ing	Dual lamp	Measuring distance	extended wave- length range (PA2)	Dust- Ex	Gas- Ex	high speed version (V3S)
X-Sential 11XS- Series	•	•	•	0 - 20 mm				
X-One 11X1- Series	•		•	0 - 20 mm	•	•	•	•
X-Two 11X2- Series	•		•	0 - 20 mm	•	•		
X-Three 11X3- Series	•	•	•	0 - 20 mm	•	•	•	
X-Four 11X4- Series	•	•	•	0 - 20 mm	•	•		
X-Beam 002 11XB2- Series	•	•	•	100 - 200 mm		•	•	
X-FFPA 11XF- Series	•	•		immersion		•		
Multipoint System	•		•	0 - 20 mm		•		

# Standard instrument front and rear view





## Technical data

### Sensor

Specifications	X-Four
Dimensions (W x D x H)	220 x 220 x 135 mm
Weight	7.5 kg
Max. operating pressure	30 bar at flange
Product temperature (temperature at flange with water cooling)	-10 °C to +130 °C
Product temperature (temperature at flange without water cooling)	-10 °C to + 70 °C
Vibrations	0.2 G at 0.1 - 150 Hz
Wavelength spectrum NIR range	900 - 1700 nm; 11100 - 5900 cm <sup>-1</sup>
Wavelength spectrum Visible range	350 - 900 nm; 28500 - 11100 cm <sup>-1</sup>
Imaging	High resolution CCD
	Visible range
	80 µm spatial resolution
Detector	Diode array
Average measurement time	V3: 50 spectra/s
	V3S: 200 spectra/s
IP code	IP66 (IEC 60529)
Type of lamp	Tungsten-halogen dual lamp
Lifetime lamp	18000 h (2 x 9000 h)
Minimum clearance on all	100 mm
sides	
Connection Voltage	85 to 264 VAC
	85 to 264 VAC 50/60 Hz

Specifications	X-Four
Temperature stabilization	ASDC (Advanced Spectral Drift Control): active temperature control to $\pm 1^{\circ}$ C from set system operating temperature. Deviations will lead to automatic white reference measurement to account for spectral drifts.
ATEX	Dust: Il 2 D Ex tb [op is Da] IIIC T80°C Db

### Materials

Component	Materials of construction
Casing	Stainless steel (1.4301 high-gloss polished)
Heat sink	Nickel and zinc-coated aluminum
Seals	FFKM (standard)

# Ambient conditions

Max. altitude above sea level	2500 m
Ambient temperature	-10 °C ≤ Tamb ≤ +40 °C
Max. relative air humidity	< 90 % non-condensing
Storage temperature	max. 45 °C

# Computer system requirements

The system requirements for the computer are as follows:

Operating system	Windows 10 Pro
Cental processing unit	Intel Core i5 generation 6600 or later
RAM	At least 4 GB
Hard disk space	At least 80 GB free disk space Use a hard disk suitable for continuous operation.
Data backup Network or external hard disk	At least 0.5 GB free disk space Additional 20 MB per day and sensor
Screen resolution	At least 1280x1024
LAN	At least 1 x 100 Mbit/s LAN
USB 2.0/3.0	At least 1 USB connection per sensor and 1x USB per DataLab I/O box
PCI/PCIe	1 slot for Profibus card (for Profibus connection)
Software	Word and Microsoft Excel 2003 or later

### Software

The sensor is controlled via the SX-Suite software package. It consists of the following components:

Name	Description	Typical usage	User	Occurence
SX-Server	Instrument driver / usage of special	Read out instru- ment status	Operator	As required
	functions	Setup of instrument hardware	NIR admin	For installation and maintenance
Name	Special function	Description	User	Occurence
SX-Server	Conveyor belt	Optimized for mea- surement of mov- ing objects on a conveyor belt	NIR admin	As required
	Mix	Control end-point of mixing processes	NIR admin	As required
	Sample movement detection	Verify sample flow	NIR admin	As required
Name	Description	Typical usage	User	Occurence
SX-Center	User interface (on- line/lab mode)	Recipe/product and calibration mangement	Operator	Daily workflow (if not fully auto-mated)
		View results (table, trend, charts, re- ports)		
		Reference data management		
SX-Backup	Data backup scheduler	Automated backup of measurement data, results and calibrations	NIR admin	During installation

# Optional software

Software	Description	Typical usage	User	Occurrence
AutoCal®	Automated calibration feature	If new reference data is available the calibration is up- dated and opti- mized automatically	,	When calibration update is needed
SX-Plus	Chemometric soft- ware	Manual build up or optimization of existing calibrations	NIR-admin	When calibration update is needed
SX-Client	Remote data visu- alizing	Display the front page of SX-Center from a remote PC	Operator, NIR-ad- min	Daily use (if not fully automated)

# Interfaces process analyzer to computer

Interface	Hardware	Details
RS422	USB adapter	<ul> <li>Converts the instruments RS422 signal via USB to a serial COM-port</li> </ul>
		15 KV ESD protection
	LAN adapter	<ul> <li>Converts the instruments RS422 signal via eth- ernet to a virtual COM-port</li> </ul>
		15 KV ESD protection

# Interfaces to process control system

Interface	Hardware	Details
Analog	Datalab I/O	<ul> <li>Analog output of results</li> <li>Alarm output</li> <li>Heartbeat toggle for verification of interface</li> <li>Total outputs: 8 max. 4 parameters via 4 - 20 mA max. 8 parameters via 1 - 9 V</li> </ul>
Profibus	Softing PB-IF-1MS or PB-IF-1S	<ul> <li>Transmission counters to monitor function</li> <li>Profibus and TCP/IP cannot be used at the same time</li> <li>Additional NIR-Online Software (SX-Profi) required</li> </ul>
TCP/IP, RS232	Standard ethernet card	<ul> <li>Transmission counters to monitor function</li> <li>Profibus and TCP/IP cannot be used at the same time</li> </ul>
OPC	Standard ethernet card	<ul> <li>Additional tool which allows communication between SX-Center and a process control system</li> <li>Additional NIR-Online Software (SX-OPC) required</li> </ul>
Modbus	Standard ethernet card	<ul> <li>Additional tool which allows communication between SX-Center and a process control system</li> <li>Additional NIR-Online Software (SX-Modbus) required</li> </ul>
SQL	Standard ethernet card	<ul> <li>Additional tool which allows data export be- tween SX-Center and a process control sys- tem/LIMS</li> </ul>

### Accessories

## Installation boxes

	Order no.	lmage
Installation Box Standard	11060744	
Installation Box Standard EB	11063054	

Specifications	Installation box
Dimensions (W x D x H)	300 x 300 x 167 mm
Weight	6 kg
(excluding cables)	
Weight	7.4 kg
(inc. cables, 2 x 10 m)	
Frequency	50/60 Hz
Power consumption	30 W
Power supply	85 - 264 VAC

There are various types of installation boxes that are compatible with this sensor. All installation boxes can be found in the pricelist.

#### Mounting accessories

Mounting accessories are hardware interfaces between the instrument and the process. Depending on the setup, specific mounting accessories might be needed for an implementation into the production facility.

	Order no.	Image
Weld-in Flange	11060754	

Provides the ability to remove instrument while keeping the process sealed.

Flange with sapphire window and purge port.

- Adapter plate, ø140/106 mm, for wall thickness up to 8,5 mm
- Material: Stainless steel DIN 1.4404 (SST316L) / DIN 1.4571 (SST316Ti)
- Sealing material FFKM White G74S, FDA compliant 15°C (+59°F) to 260°C (+500°F)
- Operating pressure -0.5 to 30 bar. Max. pressure 100 bar short term
- Purge port M5 (ø4mm tube adapter needed) to prevent condensation or detect leakage
- High grade sapphire crystal optical lens, polished for reduced adhesion
- Dead volume max. 60 mm<sup>3</sup>

#### Weld-in Flange Pipe 11068800

Flange with sapphire window and purge port for installation in pipes or bended surfaces.

- Outer diameter: 140 mm.
- Material: Stainless steel DIN 1.4404 (SST316L)
- Sealing material: FFKM White G74S
- Operating pressure: -0.5 to 30bar. Max. pressure 100 bar short term
- Purge port M5 (ø4mm tube adapter needed) to prevent condensation or detect leakage
- The pipe diameter has to be specified upon order

#### Weld-in Flange Hopper 11068801

Flange with sapphire window and purge port for installation in hopper or bended surfaces with different diameters.

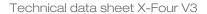
- Outer diameter: 140 mm
- Material: Stainless steel DIN 1.4404 (SST316L)
- Sealing material: FFKM White G74S
- Operating pressure: -0.5 to 30bar. Max. pressure 100 bar short term
- Purge port M5 (ø4mm tube adapter needed) to prevent condensation or detect leakage
- The upper and lower hopper diameter has to be specified upon order







Order no. Image Weld-in Plate 11060753 For instruments in direct contact with the product. Plate with opening, fitting to instrument flange. • Dimensions: 160 x 241 x 3 mm • Material: DIN 1.4301 (SST304) Thread bolts M6 **Bypass Sampler** 11061670 For free flowing goods (mealy / grainy). Bypass with feeder and sampling point. • Pneumatic sampler (min. 5 bar / 72.5 psi water or oil free compressed air DIN ISO 8573 Class 1) • Screw-conveyor (feeding capacity 1.5 t/h) Motor (380V/50Hz ATEX A22 0.25 KW) Requires bypass-installation box and a DataLab IO device X-Square 11061669 For all free flowing powders and granulates. The X-Square can be inserted in the product stream or bypass. Inspection panel (Plexiglas) Adapted for Jacob pipes Ø150 mm • Stainless steel DIN 1.4301 electro polished X-Cell DN50, Standard Flange DN50, PL1, 10 bar 11063018 For gas, liquid and paste-like products. The cell can be inserted in the product stream or bypass. • Material DIN 1.4404 (SST316L) • Sealing material: FFKM White G74S • Operating pressure up to 10 bar (145 psi). TÜV certificate upon request Measurement slit 26 mm, configurable between 1 and 15 mm with additional adapter • DN 50 flange (other sizes upon request) • Clearance volume max. 120 mm<sup>3</sup> Cells can be customized with different diameter and flanges There are various dimensions of the X-Cell available in the pricelist. X-Cell 4 Edge DN50 11068822 For liquid and paste-like products. The cell can be inserted in the product stream or bypass. • Material: DIN 1.4404 (SST316L) Sealing material: FFKM White G74S



· Operating pressure: max 3bar

Typical use: Wine Applications

Flange: DN50Path length: 34mm

## VARINLINE Sensor Adapter Flange, Type N, 10bar

Order no. 11061674

Image

For opaque products like powder or granules.

In combination with a path length adapter also for transparent liquid, gel or pasty products.

- Material DIN 1.4404 (SST316L)
- Sealing material FFKM White G74S (FDA compliant), or custom
- Operating pressure up to 10 bar (145 psi). TÜV certificate upon request
- Build for DN50 DIN 32676, process connection type N
- Product temp. -14 °C(+5 °F) to 230 °C (+446 °F)
- Path length adapter configurable between 0,5 to 42 mm

#### Path Length Adapter

To measure transparent liquids with the X-Cell.

The reflector reduces the length of the optical path.

- Material DIN 1.4404 (SST316L)
- Gap 1 / 2 / 5 / 10 / 15 mm available
- Diffuse or polished surface



#### Purge Adapter

Air Nozzle

Reduces dust deposit on the measurement window

Extension for contactless measurement with X-Beam only

- Stainless steel DIN 1.4404 (SST316L)
- Tube length 60 mm, Ø 53 mm (outside)
- Pneumatic connection M5 (N2 or pressurized air DIN ISO 8573 Class 1)

11061684

To improve instrument cooling.

Reduces dust deposit on cooling fins and increases heat exchange of the instrument cooler.

- Fits for all instruments with passive cooler
- N2 or air DIN ISO 8573 Class1, min. 1 bar continuously
- Connections for 8/6 mm hose (without hose)
- Cooling power performance unspecified

## 11060752

11068807

- Can be used with all instruments, only in combination with X-Cell or Weld-in Flange
- Product temperature above 70 °C to 130 °C. A flow rate of 5 I water per hour at 20 °C is required
- 40 °C over temp switch for external alarm purpose, NO (Normally Open) circuit
- Water connectors for 8/6 mm hose



Water Cooler Housing

Water Cooler Flange

- Can be used with all instruments
- For ambient temperature above 40 °C up to 100 °C. A flow rate of at least 5 I water per hour at 20 °C is required
- 40 °C over temp switch for external alarm purpose, NO (Normally Open) circuit
- Water connectors for 8/6 mm hose (without hose)



